TCF-90 Series

Port-powered RS-232 to fiber converters



Features and Benefits

- · Uses either external power or power over serial
- Extends RS-232 transmission up to 40 km with single-mode (TCF-90-S) or 5 km with multi-mode (TCF-90-M)
- · Reduces signal interference
- Protects against electrical interference and chemical corrosion
- · Compact size

Certifications







Introduction

The TCF-90 is a compact media converter that transmits RS-232 signals over optical fiber. Power is derived from either the serial port or an external power source. The TCF-90 extends RS-232 transmission up to 5 km with multi-mode fiber, or up to 40 km with single-mode fiber. A pair of TCF-90 converters can be used to connect two RS-232 devices with optical fiber in full-duplex mode. The optical fiber isolates the data signals from dangerous increases in ground potential, ground loops, and electrical EMI/RFI noise, and it enhances data security by eliminating the harmful effects of RF radiation and susceptibility to electromagnetic radiation.

Self-Powered RS-232 to Optical Fiber

Connecting RS-232 devices to the TCF-90 is easy. The ST-type optical-fiber connector is designed especially for data communication applications that transmit data either between or within buildings. The TCF-90 can be used for industrial applications and for applications that require secure data transfer.

The RS-232 port on the TCF-90 uses a DB9 female socket to connect directly to the host PC, with power drawn from the TxD, RTS, and DTR lines. Although the TCF-90 can obtain enough power from the three data/handshake lines, whether the signal is high or low, we strongly recommend setting either the RTS or DTR signal to ON.

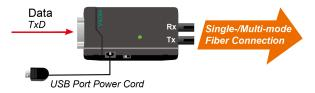
LED Port Power Indicator


It's easy enough to use a multimeter to test if the serial device is supplying the TCF-90 with enough power through the serial connection, but the TCF-90 can do the testing for you. Connect the TCF-90 to the device's RS-232 port and set the SW4 switch to Test mode. If the port power LED indicator lights up, the TCF-90 is receiving enough power. If the LED does NOT light up, you will need to attach an external power source to the TCF-90.



Optional External Power Source

In most circumstances, the TCF-90 should be able to operate without using an external power source. However, an external USB power cord or DC power supply can be used in situations where the handshake lines are not available, both the RTS/DTR signals are set to OFF, or the attached device's serial interface chip provides less power than required.





Specifications

Serial Interface				
No. of Ports	2	2		
Serial Standards	RS-232	RS-232		
Flow Control	ADDC® (auton	ADDC® (automatic data direction control) for RS-485		
Connector	DB9 female	DB9 female		
Optical Fiber	Low-S	Low-Speed Fiber Module Multi-Mode Single-Mode		
		211.2	50/125 μm, 800 MHz	0.050
	Fiber	Cable Requirements	62.5/125 μm, 500 MHz	- G.652
	Т	ypical Distance	5 km	40 km
		Typical (nm)	850	1310
	Wavelength	TX Range (nm)	840 to 860	1290 to 1330
		RX Range (nm)	800 to 900	1100 to 1650
		TX Range (dBm)	0 to -5	0 to -5
	Optical	RX Range (dBm)	0 to -20	0 to -25
	Power	Link Budget (dB)	15	20
		Dispersion Penalty (dB)	1	1
Baudrate	300 bps to 115		he serial converter's serial p	ort.
Serial Signals	T D D D DT0			
RS-232	IXD, HXD, HIS	S, CTS, DTR, DSR, DCD, GN	ND	
Power Parameters Input Current	20 m∆ @ 12 VF	OC.		
Input Voltage	5 to 12 VDC	20 mA @ 12 VDC		
No. of Power Inputs	1			
Overload Current Protection	Supported			
Power Consumption	20 mA @ 12 VE	OC		
Source of Input Power	Power input ja			
Physical Characteristics				
Housing	Plastic			
IP Rating	IP30	IP30		
Dimensions	42 x 80 x 22 m	42 x 80 x 22 mm (1.65 x 3.15 x 0.87 in)		
Weight	150 g (0.33 lb)	150 g (0.33 lb)		
Installation	Desktop	Desktop		



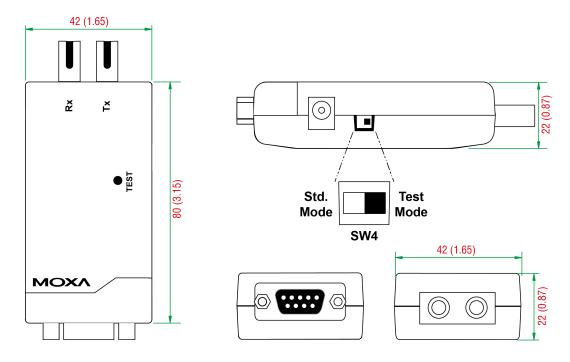
Environmental Limits

Environmental Limits	
Operating Temperature	0 to 60°C (32 to 140°F)
Storage Temperature (package included)	-20 to 75°C (-4 to 167°F)
Ambient Relative Humidity	5 to 95% (non-condensing)
Standards and Certifications	
EMC	EN 55032/24
EMI	CISPR 32, FCC Part 15B Class A
EMS	IEC 61000-4-2 ESD: Contact: 4 kV; Air: 8 kV IEC 61000-4-3 RS: 80 MHz to 1 GHz: 3 V/m IEC 61000-4-4 EFT: Power: 0.5 kV; Signal: 0.5 kV IEC 61000-4-5 Surge: Power: 2 kV; Signal: 1 kV IEC 61000-4-6 CS: 150 kHz to 80 MHz: 3 V/m; Signal: 3 V/m IEC 61000-4-8 PFMF
Environmental Testing	IEC 60068-2-1 IEC 60068-2-14 IEC 60068-2-2 IEC 60068-2-3
Safety	EN 60950-1, IEC 60950-1
Vibration	IEC 60068-2-6
MTBF	
Time	2,272,562 hrs
Standards	Telcordia (Bellcore), GB
Warranty	
Warranty Period	5 years
Details	See www.moxa.com/warranty
Package Contents	
Device	1 x TCF-90 Series converter
Cable	1 x USB power cord, 50 cm
Documentation	1 x quick installation guide 1 x warranty card



Dimensions

Unit: mm (inch)



Ordering Information

Model Name	Fiber Module Type
TCF-90-M-ST	Multi-mode ST
TCF-90-S-ST	Single-mode ST

Accessories (sold separately)

Cables

CBL-F9M9-20	DB9 female to DB9 male serial cable, 20 cm
CBL-F9M9-150	DB9 female to DB9 male serial cable, 1.5 m
Power Adapters	

PWR-12050-WPUK-S2	Non-locking barrel plug, 12 VDC, 0.5 A, 100 -240 VAC, United Kingdom (UK) plug, 0 to 40° C operating temperature
PWR-12050-WPUSJP-S2	Non-locking barrel plug, 12 VDC, 0.5 A, 100-240 VAC, United States/Japan (US/JP) plug, 0 to 40°C operating temperature
PWR-12050-WPAU-S2	Non-locking barrel plug, 12 VDC, 0.5 A, 100-240 VAC, Australia (AU) plug, 0 to 40°C operating temperature
PWR-12050-WPCN-S2	Non-locking barrel plug, 12 VDC, 0.5 A, 100 to 240 VAC, China (CN) plug, 0 to 40°C operating temperature
PWR-12050-WPEU-S2	Non-locking barrel plug, 12 VDC, 0.5 A, 100-240 VAC, Continental Europe (EU) plug, 0 to 40°C operating temperature

© Moxa Inc. All rights reserved. Updated Feb 07, 2020.

This document and any portion thereof may not be reproduced or used in any manner whatsoever without the express written permission of Moxa Inc. Product specifications subject to change without notice. Visit our website for the most up-to-date product information.

