UC-7100 Series

Arm-based 192 MHz industrial computer with 2 LAN ports and 2 serial ports



Features and Benefits

- MOXA ART Arm9 32-bit 192 MHz processor
- 16 or 32 MB RAM
- 8 or 16 MB Flash ROM
- Dual or single 10/100 Mbps Ethernet ports
- 1 or 2 software-selectable RS-232/422/485 ports
- 50 bps to 921.6 kbps baudrate (nonstandard baudrates supported)
- SD slot for storage expansion
- · Built-in real-time clock (RTC) and buzzer
- Preinstalled Linux kernel 2.6 platform
- -40 to 75°C wide-temperature models available

Certifications







Introduction

The UC-7101/UC-7110/UC-7112 mini Arm-based communication platforms are ideal for embedded applications. The computers come with 1 or 2 RS-232/422/485 serial ports and single or dual 10/100 Mbps Ethernet LAN ports to provide users with a versatile communication platform.

The UC-7101/UC-7110/UC-7112 platforms use the Arm9 CPU. The architecture and modern semiconductor technology used in the Arm9 CPU are designed to provide the CPU with a powerful computing engine and many useful communication functions, but without generating too much heat. The built-in 8 or 16 MB NOR Flash ROM and 16 or 32 MB SDRAM provide plenty of storage, and the SD slot (UC-7101 and UC-7112 only) provides users with flexible storage expansion to run applications that generate a lot of data.

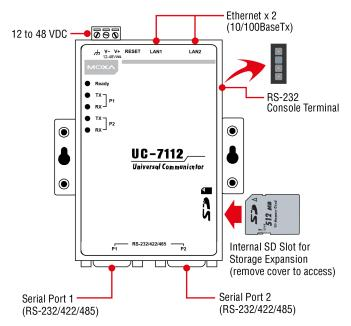
The dual or single LAN ports built into the Arm9 make the UC-7101/7110/UC-7112 computers ideal communication platforms for data acquisition and protocol conversion applications, and the 1 or 2 RS-232/422/485 serial ports allow you to connect a variety of serial devices.

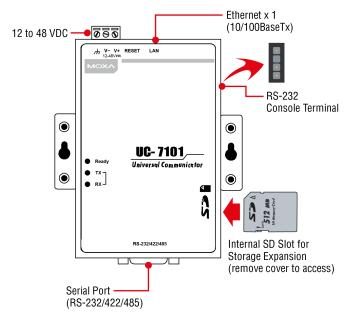
The preinstalled μ Clinux or Linux operating system provides an open platform for software development. This means that software written for desktop PCs can be easily ported to a UC-7101, UC-7110, or UC-7112 embedded computer with a GNU cross complier, eliminating the need to spend time modifying existing code. The operating system, device drivers, and your own software can all be stored in the UC-7101/UC-7110/UC-7112's flash memory.



Appearance

UC-7110/UC-7112 UC-7101





Specifications

Computer

CPU	MOXA ART Arm9, 192 MHz
Supported OS	UC-7101-LX: µCLinux UC-7101-T-LX: µCLinux UC-7110-LX: µCLinux UC-7110-T-LX: µCLinux UC-7112-LX: µCLinux UC-7112-LX: µCLinux
Storage Slot	UC-7101-LX/7112-LX Series: SD slots x 1

Computer Interface

Ethernet Ports	UC-7101: Auto-sensing 10/100 Mbps ports (RJ45 connector) x 1 UC-7110/7112/7112 Plus: Auto-sensing 10/100 Mbps ports (RJ45 connector) x 2
Serial Ports	UC-7101: RS-232/422/485 ports x 1, software-selectable (DB9 male) UC-7110/7112/7112 Plus: RS-232/422/485 ports x 2, software-selectable (DB9 male)
Console Port	UC-7101-LX/7110-LX/UC-7112-LX: RS-232 (TxD, RxD, GND), 3-pin (19200, n, 8, 1) UC-7112-LX Plus: RS-232 (TxD, RxD, GND), 3-pin (115200, n, 8, 1)

Memory

Flash	UC-7101-LX/7110-LX/7112-LX Series: 8 MB UC-7112-LX Plus: 16 MB
SDRAM	UC-7101-LX/7110-LX/7112-LX Series: 16 MB UC-7112-LX Plus: 32 MB

Ethernet Interface

10/100BaseT(X) Ports (RJ45 connector)	1 or 2
Magnetic Isolation Protection	1.5 kV (built-in)



LED Indicators				
System	All models: System Ready x 1 UC-7101-LX/7112-LX Series: SD x 1			
LAN	2 per port (10/100/1000 Mbps)			
Serial	2 per port (Tx, Rx)			
Serial Interface				
Baudrate	50 bps to 921.6 kbps (supports non-standard baudrates)			
Connector	DB9 male			
Data Bits	5, 6, 7, 8			
Flow Control	RTS/CTS, XON/XOFF, ADDC® (automatic data direction control) for RS-485, RTS Toggle (RS-232 only)			
ESD Protection	4 kV, for all signals			
No. of Ports	UC-7101-LX Series: 1 UC-7110-LX/7112-LX Series: 2			
Parity	None, Even, Odd, Space, Mark			
RS-485 Data Direction Control	ADDC® (automatic data direction control)			
Serial Standards	RS-232/422/485			
Stop Bits	1, 1.5, 2			
Serial Signals				
RS-232	TxD, RxD, RTS, CTS, DTR, DSR, DCD, GND			
RS-422	Tx+, Tx-, Rx+, Rx-, GND			
RS-485-2w	Data+, Data-, GND			
RS-485-4w	Tx+, Tx-, Rx+, Rx-, GND			
Power Parameters				
Connection	Removable terminal block			
Input Current	170 mA @ 24 VDC 340 mA @ 12 VDC			
Input Voltage	12 to 48 VDC			
No. of Power Inputs	1			
Power Connector	3-pin terminal block			
Power Consumption	4.5 W (max.)			
Physical Characteristics				
Housing	Metal			
Dimensions (with ears)	UC-7101: 90 x 111 x 26 mm (3.54 x 4.31 x 1.02 in) UC-7110/7112: 100 x 111 x 26 mm (4.18 x 4.31 x 1.02 in)			
Dimensions (without ears)	UC-7101: 67 x 111 x 26 mm (2.64 x 4.31 x 1.02 in) UC-7110/7112: 77 x 111 x 26 mm (3.03 x 4.37 x 1.02 in)			



Weight	UC-7101-LX Series: 130 g (0.29 lb) UC-7110-LX/7112-LX Series: 190 g (0.42 lb)			
Installation	DIN-rail mounting (with optional kit), Wall mounting, Wall mounting (standard)			
Environmental Limits				
Operating Temperature	Standard Models: -10 to 60°C (14 to 140°F) Wide Temp. Models: -40 to 75°C (-40 to 167°F)			
Storage Temperature (package included)	Standard Models: -20 to 80°C (-4 to 176°F) Wide Temp. Models: -40 to 85°C (-40 to 185°F)			
Ambient Relative Humidity	5 to 95% (non-condensing)			
Standards and Certifications				
EMC	EN 55032/24, EN 61000-6-2/-6-4, EN 61000-3-2 Class A, EN 61000-3-3			
EMI	CISPR 32, FCC Part 15B Class A			
EMS	IEC 61000-4-11 DIPs IEC 61000-4-2 ESD: Contact: 4 kV; Air: 8 kV IEC 61000-4-3 RS: 80 MHz to 1 GHz: 3 V/m IEC 61000-4-4 EFT: Power: 1 kV; Signal: 0.5 kV IEC 61000-4-5 Surge: Power: 1 kV IEC 61000-4-6 CS: 150 kHz to 80 MHz: 3 V/m; Signal: 3 V/m IEC 61000-4-8 PFMF			
Environmental Testing	IEC 60068-2-1, DNV 2.0 IEC 60068-2-2, DNV 2.0 IEC 60068-2-30, DNV 2.0			
Safety	EN 60950-1, IEC 60950-1, UL 60950-1			
Vibration	IEC 60068-2-6			
Declaration				
Green Product	RoHS, CRoHS, WEEE			
MTBF				
Time	UC-7101-LX Series: 514,973 hrs UC-7110-LX Series: 149,414 hrs UC-7112-LX Series: 148,980 hrs			
Standards	UC-7110-LX Series, UC-7112-LX: MIL-HDBK-217F UC-7101-LX Series: Telcordia (Bellcore), GB UC-7112-LX Plus: Telcordia SR332			
Warranty				
Warranty Period	5 years			
Details	See www.moxa.com/warranty			
Package Contents				
Device	1 x UC-7100 Series computer			
Cable	1 x 4-pin header to DB9 console port 1 x Ethernet, crossover 1 x terminal block to power jack converter			



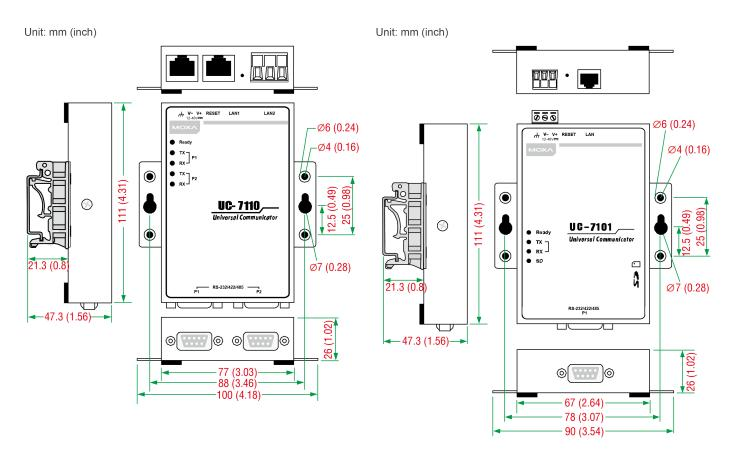
1 x terminal block to power jack converter

Power Supply	1 x power adapter, universal
Documentation	 1 x document and software CD 1 x product certificates of quality inspection, Simplified Chinese 1 x product notice, Simplified Chinese 1 x quick installation guide 1 x warranty card

Dimensions

UC-7110/UC-7112

UC-7101



Ordering Information

Model Name	RAM	Storage	Serial Ports	LAN Ports	Storage Slots	os	Operating Temp.
UC-7101-LX	16	8	1	1	SD Card	μCLinux	-10 to 60°C
UC-7101-T-LX	16	8	1	1	SD Card	μCLinux	-40 to 75°C
UC-7110-LX	16	8	2	2	-	μCLinux	-10 to 60°C
UC-7110-T-LX	16	8	2	2	-	μCLinux	-40 to 75°C
UC-7112-LX	16	8	2	2	SD Card	μCLinux	-10 to 60°C
UC-7112-LX Plus	32	16	2	2	SD Card	Linux kernel 2.6	-10 to 60°C

Accessories (sold separately)

DIN-Rail Mounting Kits

DK35A	DIN-rail mounting kit, 35 mm	



© Moxa Inc. All rights reserved. Updated Jan 21, 2020.

This document and any portion thereof may not be reproduced or used in any manner whatsoever without the express written permission of Moxa Inc. Product specifications subject to change without notice. Visit our website for the most up-to-date product information.

