

High-performance, Powerful, Programmable

InVehicle G710 Series

Automotive Grade Cellular Gateway



The InVehicle G710 4G LTE gateway provides high-speed and secure network access for vehicles and transportation services, including special-purpose, heavy equipment, law enforcement, emergency, engineering and ambulance vehicles. The cloud-based fleet management platform provides continuous supervision for logistics management, asset tracking, mobile offices and government security works.

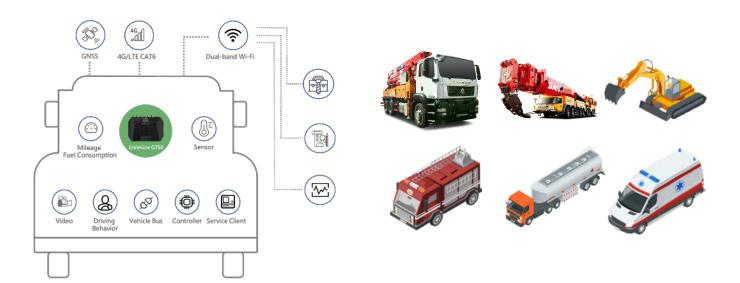
The InVehicle G710 has automotive-grade hardware platform, high-speed Wi-Fi and LTE CAT6 WAN to provide fast, reliable and secure network access for vehicles and vehicle-mounted devices. It supports CAN bus for real-time collection of vehicle data; built-in advanced satellite navigation system for continuous accurate positioning; combining with remote analysis software, it supports monitoring of dangerous driving behaviors.

The gateway is embedded with powerful edge computing capability and supports fast custom development by Python. It also supports MS Azure and AWS IoT clouds.

The InVG710 vehicle gateway is suitable for fleet management as well as vehicle operation process control. Applications include:

- Heavy equipment: trucks, excavators, cranes, loaders, bulldozers
- Public safety: law enforcement vehicles, fire engines, waste collection vehicles
- Defense forces: combat vehicles, emergency communication vehicles
- · Logistics transport: express logistics
- Special goods transport: hazardous goods, vaccines, cold chain
- · First Aid: ambulances, telemedical vehicles
- Public transportation: buses, long-distance buses

Application Case



Features and Advantages

- Supports 4G LTE CAT6
- Built-in link redundancy, dual SIM, link backup
- Dual-band Gigabit Wi-Fi and Ethernet
- Easy to manage and deploy in large
- Vehicle-mounted OTA upgrade service
- Integrated OBD-II/J1939/diagnostic interface
- Industrial-grade chip, communication module and electronic components
- Supports Python and Docker for secondary development

Designed for vehicles

Designed for challenging operating environments in vehicles. Industrial-grade processor chip ensures continuous operation on-board vehicles. IP64 protection, resistant to challenging conditions like water splash, dust, shock, vibration, damp heat and high and low temperatures.

Global satellite positioning

72-channel high-precision high-sensitivity global satellite positioning system, tracks vehicle locations precisely at any time anywhere.

Inertial navigation

Integrates inertial navigation system. When GNSS positioning becomes inaccurate due to weak signal, no signal or multi-path effect, the gateway will still provide excellent positioning accuracy, enabling continuous accurate tracking of the vehicle.

Driving behavior monitoring

Integrated 3D accelerometer and gyroscope can help to monitor in real time dangerous driving behaviors like rapid acceleration, sudden braking and sharp turns, as well as collision events. This will help to reduce accidents, protect personnels and cargoes safe with preventive measures, and finally reduce operation losses and improve customer satisfaction.

Vehicle diagnostics collection

Integrates multiple interfaces including OBD-II and J1939 to collect vehicles diagnostics, and API interface to upload the data to the application platform in real time. By analyzing the diagnostic data, the application platform can timely detect health issues of vehicles, shorten response duration.

Rich vehicle-mounted I/O

Integrates multiple channels of I/O inputs, outputs, and analog inputs, can connect a wide range of sensors. Integrates Bluetooth 4.1 to connect vehicle-mounted Bluetooth electronic devices. Supports RS232/RS485 serial port, can connect field service devices to implement asset management or service workflow.

Edge computing

Edge computing capability extends analytic computing to network edge, i.e. in vehicles, providing much faster response, greatly improving data processing efficiency while reducing the load of cloud. This can meet the basic needs of real-time services and smart applications of the Internet of Vehicles.

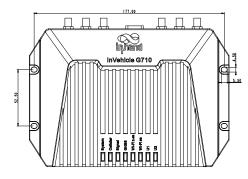
Fleet management platform

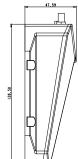
Supports access to InHand or a 3rd-party fleet management platform to perform: task assignment, route planning, vehicle tracking, real-time messaging, geofencing, etc. Supports network management, reducing the complexity of device management and service deployment.

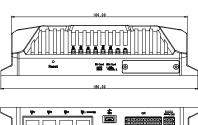
Developer features

The comprehensive secondary development platform opens key system resources to users, facilitating fast development and deployment of custom applications. Integrating cloud-end IoT SDK, enables quick building of AWS, Azure and other mainstream clouds based applications.

Dimensions (mm)









20PIN Definition			
PIN	Definition	PIN	Definition
1	-485	11	485
2	CANL	12	CANH
3	1-Wire	13	GND
4	DO4	14	DO3
5	DO2 15		DO1
6	GND	16	GND
7*	AI6/DI6	17*	AI5/DI5
8	AI4/DI4	18	Al3/Dl3
9	Al2/Dl2	19	Al1/Dl1
10	GND	20	GND

: AI6/DI6/FWD AI5/DI5/WHEELTICK





invenicie G/10 Hai	dware Specifications			
Hardware Platform				
CPU	ARM Cortex A7 (quad- core)	RAM	512MB DDR3	
FLASH	8GB eMMC	Main Frequency	717MHz	
Satellite Navigation			d	
GNSS Receiver	GPS, GLONASS, Galileo,	Beidou		
Built-in Sensor	Inertial navigation sensor (accelerometer and gyroscope)			
Positioning Deviation	1.5m (With SBAS); 2.5m (Autonomous)			
Tracking Sensitivity	-160dBm	Location Update Rate	MAX 10Hz	
Interfaces		- CPadio Fidio		
Cellular	LTE CAT6	Ethernet	4*10/100/1000 Mbps RJ45 interface	
Serial Port	RS232 serial (DB-9)	USB Port	USB2.0 Micro-B (Read- write: Max 480Mbps)	
MicroSD	Micro SD Card (up to 32GB, 20MB/s)	to Bluetooth Bluetooth 4.		
Antenna	SMA-K: Cellular, GNSS, E	SMA-K: Cellular, GNSS, Diversity; RPSMA-K: 2*Wi-Fi, Bluetooth		
Indicator	System, LTE, Signal, GNS	SS, Wi-Fi 2.4G, Wi-I	Fi 5G, U1, U2	
Wi-Fi				
Frequency	2.4G / 5GHz dual-band	Protocol	802.11ac/a/b/g/n Wave2	
Maximum Output	2.4G: 17dBm 5G: 17dBm	Working Mode	AP / Client	
Automotive Interfac	es			
DI	6 * digitali input	6 channala mult	iplexing, configurable	
AI	6 * analog input	o charineis muit	iplexing, comigurable	
DO	4 * digital output			
Diagnostic Interface	CanBus			
RS485	RS485 serial (A+, B-, GND)	Other	1 WIRE (driver ID / temperature sense)	
Power Supply				
Pin Definition	V+, V-, ignition signal, NC	(4 pins)		
Input Voltage	9-36VDC [configurable to	7-36VDC]		
Protection	Built-in voltage transient p	rotection, with delay	yed ignition induction	
Standby Power	0.006W - monitors ignition	n signal only; systen	n starts on ignition	
Operating Power	12.00W - average when R	RF module not runni	ng at full load	
Peak Power	18.20W - peak value whe	n RF module runnir	ng at full load	
Mechanical Feature	es			
Installation	Wall-mounting	Protection Rating	IP64	
Cooling	Radiation cooling	Housing	Die-cast aluminum	
Dimensions (mm)	186 x 128.5 x 48	Real Time Clock	Supported	
Weight	775g			
SIM Card Slot	Drawer Type	SIM Card Spec	2FF	
Environment			J	
Operating Temperature	-30 °C ~ +70 °C -22 °F ~ +158 °F	Storage Temperature	-40 °C ~ +85 °C -40 °F ~ +185 °F	
Humidity	95% RH @ 60°C			
Automotive				
Automotive Standard	MIL-STD-810GB, E-Mark, ISO 7637-2 (EMC), ISO11452 (EMI), SAEJ1455			
EMC	EN 61000-6-2 (Static)			
Physical				
Shock	IEC60068-2-27	Vibration	IEC60068-2-6	
Fall	IEC60068-2-32		J	
Certificate	CE, FCC, IC, RCM, PTCRB, IMDA, E-Mark			

InVehicle G710 Sof	tware Specifications		
Network Connection	n		
Network Access	APN, VPDN LAN Protocol ARP, Ethernet		
Access Authentication	CHAP/PAP/MS-CHAP/MS-CHAP V2		
Network Protocols			
IP Application	Ping, Traceroute, DHCP server/relay/client, DNS relay, DDNS, Telnet, SSH, HTTP, HTTPS, TFTP, FTP, SFTP		
IP Routing	Static routing, RIP, OSPF, BGP, IGMP Proxy		
Network Security	i		
Firewall	SPI, DoS attack defense, multicast/Ping probe filter, ACLs Supports NAT, PAT, DMZ, port mapping, virtual server		
User Level	2 levels: administrator; read-only user		
AAA	Local authentication, Radius, Tacacs+, LDAP		
CA Certificate	PEM, PKCS12, SCEP		
VPN	IPsec VPN, L2TP, PPTP, GRE, OPENVPN, CA		
Reliability	<u>i</u>		
Backup	Floating routing, VRRP, interface backup		
Link Detection	Sends heartbeat packet to detect, auto redial when disconnected		
Watchdog	Runs self-detection and auto-repairing of device faults		
Offline Storage	Built-in cache, records key data when network unavailable		
Ports	Buntin dadie, records key data when network unavailable		
	Date of the second		
VLAN Partition	Supported Port Mirroring Supported		
WLAN 			
Protocol	IEEE 802.11b/g/n		
Security	Shared key, WPA/WPA2 authentication, WEP/TKIP/AES encryption		
Network Manageme	ent		
Configuration	Local or remote HTPP, HTTPS, Telnet, SSH		
Upgrade	Local or remote WEB, DM, TFTP, FTP, SFTP server		
AAA	Local / Radius / TACACS +		
Network Diagnostic	Ping, Traceroute, Sniffer (network packet capturing tool)		
Edge Computing Fr	ramework		
Edge Computing Platform	An edge computing platform integrating network, computing, storage and applications		
Development Environment	Standard Python 3 development environment		
Function Library	Supports Python official and custom function libraries		
Dedicated Programmer	Provides debugging client tool for programming		
oT Architecture	Supports MQTT, DDS, AMQP, XMPP, JMS, REST, CoAP		
3rd Party Cloud	MS Azure, SmartFleet and development APIs for other third-party platforms		
Application Services	S		
Fleet Management Cloud	InHand SmartFleet cloud platform: task allocation, route planning, vehicle tracking, real-time messaging, geofencing, batch firmware upgrade, batch configuration backup, application upgrade		
Vehicle Telemetry	Rich interfaces for vehicle telemetry and asset tracking devices		
Event Alarm	Customizable event alarms: digital input, network, service status, power supply, temperature, voltage, etc.		



Ordering Guide

Model	Cellular Type	CANBUS	GNSS	Wi-Fi	Bluetooth	Region
VG710-FS39	GSM/GPRS/EDGE 850/900/1800/1900MHz UMTS/HSPA+ 850/1700/1900MHz, Band 2/4/5 LTE-FDD 700/850/1700/1900MHz, Band 2/4/5/12/13/17/29	V	V	V	V	North America, Latin America, Caribbean Coast
VG710-FS59	GSM/GPRS/EDGE 900/1800MHz UMTS/HSPA+ 850/900/1800/2100MHz, Band 1/3/5/6/8 LTE-FDD 700/800/850/900/1800/2100/2600MHz, Band 1/3/5/7/8/18/19/20/26/28A/28B LTE-TDD 1900/2300/2600MHz, Band 38/39/40/41 TD-SCDMA 1900/2000MHz, Band 34/39	V	V	V	V	Europe, Africa, Asia, Oceania
VG710-TL00	LTE-FDD Band 1/3/8 LTE-TDD Band 38/39/40/41 UMTS (DC-HSPA+) Band 1/5/8/9 TD-SCDMA Band 34/39 EDGE/GPRS/GSM 900/1800MHz	V	V	V	V	China
Example:	VG710-FS59 vehicle-mounted gateway, 4 Ethernet interfaces, one DB-9 DC-HSPA+ networks, supports CANBUS, GNNS global satellite positioning Europe, Asia Pacific, and China.					

Antenna	Order Code	Specifications
LTE 4G Antenna	AANT090025	LTE/GSM/CDMA/DCS/PCS/WCDMA/UMTS/HSDPA/GPRS/EDGE 824-960MHz, 1710-2700Mhz 1M RG-174 cable with SMA-J1.5 connector, dimensions: 2000 ± 20mm
GNSS Antenna	AANT040005	GPS/GALILEO: 27 ± 2 dB@1575.42MHz GLONASS: 27 ± 2 dB@1602MHz, dimensions: 55.6x50.5mm
GNSS Antenna	AANT040006	GPS/GALILEO: 27 ± 2 dB@1575.42MHz GLONASS: 27 ± 2 dB@1602MHz, dimensions: 50x38.5mm
Wi-Fi Antenna (Rubber Ducky)	AANT060016	2400~2500MHz / 4900~5850MHz, peak gain 5±0.5dBi,
Wi-Fi Antenna (Antenna Adhesive)	AANT060018	2400~2500MHz / 4900~5850MHz, peak gain ≤ 3dBi, dimensions: 2000 ± 20mm
Bluetooth Antenna (Rubber Ducky)	AANT060017	2.4GHz, peak gain ≤ 2dBi
Cable	Order Code	Specifications
Power Cable	SCAB000216	The cable has A and B ends: A is 4PIN end to connect to VG710; B is open end, suitable for field engineering projects. To perform indoor testing, a power adapter needs to be prepared separately.
20 PIN Extension Cord	SCAB000219	The cable has A and B ends: A is 20PIN end to connect to VG710; B is open end, suitable for field engineering projects and testing.
OBD-II Power Cable	SCAB000235	P1 is 20PIN; P2 is 4PIN power terminal; P3 is OBD-II male; P4 is I/O open end, suitable for engineering projects; P5 is ignition signal cable, please connect to the ignition signal of the vehicle before use. Suitable for field engineering projects.
J1939 9PIN Power Cable	SCAB000234	P1 is 20PIN; P2 is 4PIN power terminal; P3 is J1939 9PIN female; P4 is I/O open end, suitable for engineering projects; P5 is ignition signal cable, please connect to the ignition signal of the vehicle before use. Suitable for field engineering projects.
J1939 6PIN Power Cable	SCAB000233	P1 is 20PIN; P2 is 4PIN power terminal; P3 is J1939 6PIN female; P4 is I/O open ed, suitable for engineering projects; P5 is ignition signal cable, please connect to the ignition signal of the vehicle before use. Suitable for field engineering projects.
20 PIN to OBD-II	SCAB000215	This cable has A, B, C and D ends: A is 20PIN female; B is OBD female; C is A duplicate but male; D is OBD male, suitable for field engineering projects and testing.

About Us

InHand Networks is a global leader of Industrial IoT, with a record of tremendous success following groundbreaking innovation since our inception in 2001.

InHand serves world-class partners and customers with industrial M2M routers, gateways, industrial Ethernet switches, rugged computers and IoT management platforms. We provide IoT solutions for various vertical markets including Smart Grid, Industrial Automation, Remote Machine Monitoring, Smart Vending, Smart City, Retail and more.

Proudly bearing the marks of both Rockwell Automation Encompass Product Partner in Asia-Pacific and Schneider Electric CAPP Technology Partner, InHand Networks defines industrial innovation and reliability.



3900 Jermantown Rd., Suite 150, Fairfax, VA 22030 USA T: +1 (703) 348-2988 E: info@inhandnetworks.com www.inhandnetworks.com