DA-820C Series

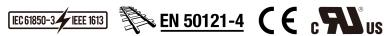
Intel® 7th Gen Xeon® and Core™ processor, IEC-61850, 3U rackmount computers with PRP/HSR card support



Features and Benefits

- IEC 61850-3, IEEE 1613, and IEC 60255 compliant power-automation computer
- EN 50121-4 compliant for railway wayside applications
- 7th Generation Intel® Xeon® and Core™ Processor
- Up to 64 GB RAM (two built-in SODIMM ECC DDR4 memory slots)
- 4 SSD slots, supports Intel® RST RAID 0/1/5/10
- PRP/HSR technology for network redundancy (with a PRP/HSR expansion module)
- MMS server based on IEC 61850-90-4 for integration with Power SCADA
- PTP (IEEE 1588) and IRIG-B time synchronization (with an IRIG-B expansion module)
- Security options such as TPM 2.0, UEFI Secure Boot, and physical security
- 1 PCIe x16, 1 PCIe x4, 2 PCIe x1, and 1 PCI slots for expansion modules
- Redundant power supply (100 to 240 VAC/VDC)

Certifications



Introduction

The DA-820C Series is a high-performance 3U rackmount industrial computer built around a 7th Gen Intel® Core™ i3/i5/i7 or Intel® Xeon® processor and comes with 3 display ports (HDMI x 2, VGA x 1), 6 USB ports, 4 gigabit LAN ports, two 3-in-1 RS-232/422/485 serial ports, 6 DI ports, and 2 DO ports. The DA-820C is also equipped with 4 hot swappable 2.5" HDD/SSD slots that support Intel® RST RAID 0/1/5/10 functionality and PTP/IRIG-B time synchronization.

The DA-820C complies with IEC-61850-3, IEEE 1613, IEC 60255, and EN50121-4 standards to deliver stable and reliable system operations for power applications.

IEC 60255 is one of the most widely used standards for the protection of electrical relays in a smart substation. Compliance with the standard ensures that the DA-820C will work reliably and seamlessly with IEDs as part of a robust substation automation system.

EN 50121-4 compliance confirms that the DA-820C can deliver stable and reliable system operations in rail wayside applications, such as station SCADA systems, wayside disaster prevention, traction power, and signaling and safety systems, to provide an integrated view of your smart rail setup.

Proactive Monitoring Function

Moxa Proactive Monitoring is a small-footprint, resource-friendly, easy-to-use utility available with some Moxa computers to track a number of system parameters. You can view the current values for key parts by simply clicking on the icons corresponding to the parameters in a Windows-based user interface. User-defined key part indicators (KPIs) are used to monitor the computer's key parts. Visible and/or audio alerts are triggered automatically via relays and SNMP traps when these KPIs exceed their preset threshold values, making it extremely convenient for operators to avoid system downtime by setting up predictive maintenance tasks well in advance.

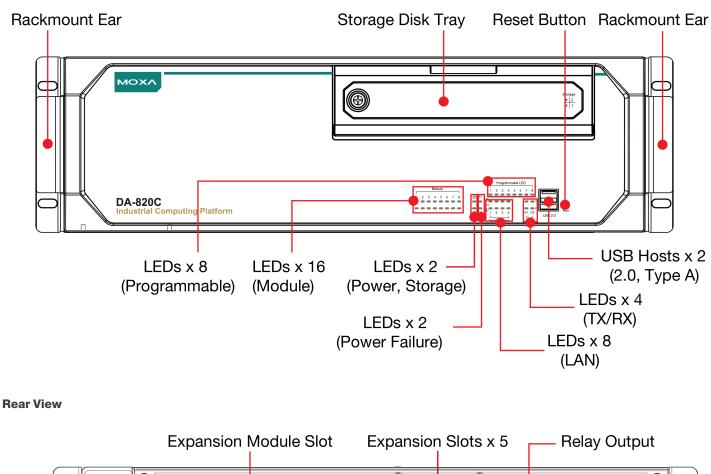
The Proactive Monitoring tool is currently available with the following:

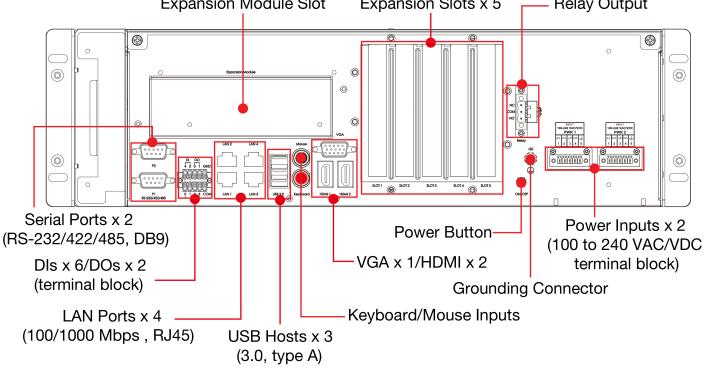
- DA-820C Series
- DA-720 Series
- MC-1200 Series
- MC-7400 Series



Appearance

Front View







Specifications

Computer

Computer		
CPU	Intel® Xeon® Processor E3-1505M v6 (8M Cache, 3.00 GHz) Intel® Xeon® Processor E3-1505L v6 (8M Cache, 2.20 GHz) Intel® Core™ i7-7820EQ Processor (8M Cache, up to 3.70 GHz) Intel® Core™ i5-7442EQ Processor (6M Cache, up to 2.90 GHz) Intel® Core™ i3-7102E Processor (3M Cache, 2.10 GHz)	
System Memory Slot	SODIMM DDR4 slot x 2	
DRAM	64 GB max. capacity (SODIMM x 2, each supporting 2400 MHz and 32 GB maximum per module) ECC RAM only supports i3 CPU and Xeon CPU models	
Graphics Controller	Intel® Xeon® E3-1505MV6: Intel® HD Graphics P630 Intel® Xeon® E3-1505LV6: Intel® HD Graphics P630 Intel® Core™ i7-7820EQ: Intel® HD Graphics 630 Intel® Core™ i5-7442EQ: Intel® HD Graphics 630 Intel® Core™ i3-7102E: Intel® HD Graphics 630	
Storage Slot	2.5-inch HDD/SSD slots x 4 mSATA slots x 1, internal mini-PCIe socket	
Supported OS	Windows 10 IoT Ent 2021 LTSC, version 21H2 Linux Debian 11 Note: OS available by CTOS	
Supported Driver	Windows Server 2019 Windows Server 2016	
MMS	IEC 61850-90-4 MMS Server for power SCADA IEC 61850-90-4 MMS ICD file	
Computer Interface		
Video Output	HDMI x 2, HDMI connector (type A) VGA x 1, 15-pin D-sub connector (female)	
Serial Ports	RS-232/422/485 ports x 2, software selectable (DB9 male)	
USB 2.0	USB 2.0 hosts x 3, type-A connectors 2 ports on the front panel, 1 port inside the computer	
USB 3.0	USB 3.0 hosts x 3, type-A connectors 3 ports on the rear panel	
Expansion Slots	PCIe x16 slot x 1 PCIe x4 slots x 1 PCIe x1 slots x 2 PCI slots x 1	
Ethernet Ports	Auto-sensing 10/100/1000 Mbps ports (RJ45 connector) x 4	
Time Synchronization	PTP, IRIG-B (with an expansion module)	
ТРМ	TPM v2.0	
Secure Boot	UEFI	
Digital Input	DIs x 6	
Digital Output	DOs x 2	



LED Indicators

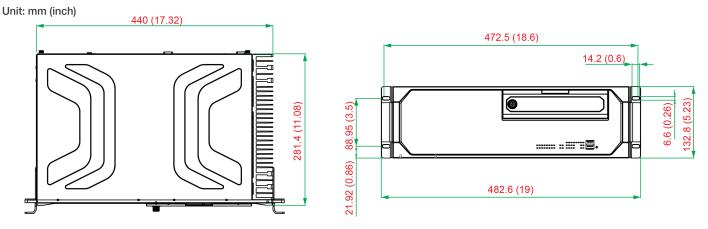
LED Indicators		
System	Power x 1 Storage x 1 Programmable x 8	
Serial	2 per port (Tx, Rx)	
LAN	8 per port (10/100/1000 Mbps)	
Serial Interface		
Baudrate	300 bps to 115.2 kbps	
Connector	DB9 male	
ESD	8 kV (level 4)	
Isolation	2 kV	
Serial Standards	RS-232/422/485	
Surge	2 kV	
Serial Signals		
RS-232	TxD, RxD, RTS, CTS, DTR, DSR, DCD, GND	
RS-422	Tx+, Tx-, Rx+, Rx-, GND	
RS-485-2w	Data+, Data-, GND	
RS-485-4w	Tx+, Tx-, Rx+, Rx-, GND	
Digital Inputs		
Digital Input Channels	DIs x 6	
Voltage	0 to 30 VDC at 25 Hz	
Wet Contact (DI to COM)	On: 10 to 30 VDC	
Digital Outputs		
Digital Output Channels	D0s x 2	
Current Rating	Max. 200 mA per channel	
Voltage	24 to 30 VDC	
I/O Туре	Sink	
Power Parameters		
Input Current	100 to 240 VAC, 50/60 Hz, 1.15 A (max) 100 to 240 VDC, 1.15 A (max)	
Input Voltage	100 to 240 VAC 100 to 240 VDC	
Power Button	Reset button (front panel) ON/OFF (rear panel)	
Physical Characteristics		
Housing	Metal	
Dimensions (without ears)	440 x 132.8 x 281.4 mm (17.3 x 5.2 x 11.1 in)	



Weight	14,000 g (31.11 lb)	
Installation	19-inch rack mounting	
Environmental Limits		
Operating Temperature	Standard Models: -25 to 55°C (-13 to 131°F) Wide Temp. Models: -40 to 70°C (-40 to 158°F)	
Storage Temperature (package included)	-40 to 85°C (-40 to 185°F)	
Ambient Relative Humidity	5 to 95% (non-condensing)	
Standards and Certifications		
EMC	EN 61000-6-2/-6-4 EN 55032/35	
EMI	CISPR 32, FCC Part 15B Class A	
EMS	IEC 61000-4-2 ESD: Contact: 8 kV; Air: 15 kV IEC 61000-4-3 RS: 80 MHz to 1 GHz: 10 V/m IEC 61000-4-4 EFT: Power: 4 kV; Signal: 4 kV IEC 61000-4-5 Surge: Power: 4 kV; Signal: 4 kV IEC 61000-4-6 CS: 10 V IEC 61000-4-8: 20 A/m IEC 61000-4-11	
Power Substation	IEC 61850-3 IEEE 1613	
Protection Relay	IEC 60255	
Safety	IEC 60950-1 IEC 62368-1 UL 62368-1	
Shock	IEC 61850-3 Edition 2.0, IEC 60068-2-27, IEC 60255-21-2	
Declaration		
Green Product	RoHS, CRoHS, WEEE	
МТВБ		
Time	325,730 hrs	
Standards	Telcordia SR332	
Warranty		
Warranty Period	3 years	
Details	See www.moxa.com/warranty	
Package Contents		
Device	1 x DA-820C Series computer	
Installation Kit	1 x rack-mounting ear	
Documentation	1 x quick installation guide 1 x warranty card	
Note	This product requires additional modules (sold separately) to function.	



Dimensions



Ordering Information

Model Name	СРИ	Power Input 100-240 VAC/VDC	Operating Temp.
DA-820C-KL3-H-T	i3-7102E	Single Power	-40 to 70°C
DA-820C-KL3-HH-T	i3-7102E	Dual Power	-40 to 70°C
DA-820C-KL5-H-T	i5-7442EQ	Single Power	-40 to 70°C
DA-820C-KL5-HH-T	i5-7442EQ	Dual Power	-40 to 70°C
DA-820C-KLXL-H-T	Xeon E3-1505L v6	Single Power	-40 to 70°C
DA-820C-KLXL-HH-T	Xeon E3-1505L v6	Dual Power	-40 to 70°C
DA-820C-KL7-H	i7-7820EQ	Single Power	-25 to 55°C
DA-820C-KL7-HH	i7-7820EQ	Dual Power	-25 to 55°C
DA-820C-KLXM-H	Xeon E3-1505M v6	Single Power	-25 to 55°C
DA-820C-KLXM-HH	Xeon E3-1505M v6	Dual Power	-25 to 55°C

Accessories (sold separately)

Expansion Modules	
DA-PRP-HSR-I210	PRP/HSR expansion card with RJ45 and SFP combo port
DN-FX04	4-port 100M/1000M SFP Ethernet module
DN-LN04-RJ	4-port 10/100/1000 Mbps PCIe LAN module with RJ45 connectors
DN-SP08-I-DB	8-port software-selectable RS-232/422/485 PCIe serial module with DB9 connector
DN-SP08-I-TB	8-port software-selectable RS-232/422/485 PCIe serial module with terminal-block connector
DN-PRP-HSR-I210	PRP/HSR expansion module with RJ45 and SFP combo port
DA-IRIG-B-S-02-T	IRIG-B expansion module, PCI interface, 1 fiber IRIG-B in, 1 DB9M in/out, 1 DB9M out
DE-FX02-SFP-T	2-port 100 Mbps fiber card, SFP slot x 2, PCIe interface (SFP module excluded)
Connectors	
Mini DB9F-to-TB	DB9 female to terminal block connector
Cables	
CBL-RG58AUBNCMF9-150	DB9 female to BNC male cable for the DA-IRIG-B-S-02-T and DA-IRIG-B-S-04-T, 1.5 m



© Moxa Inc. All rights reserved. Updated Jun 24, 2022.

This document and any portion thereof may not be reproduced or used in any manner whatsoever without the express written permission of Moxa Inc. Product specifications subject to change without notice. Visit our website for the most up-to-date product information.

