# UC-8100A-ME-T Series

# Arm Cortex-A8 1 GHz IIoT gateways with built-in LTE Cat. 4, -40 to 70°C operating temperature





#### **Features and Benefits**

- Armv7 Cortex-A8 1000 MHz processor
- · Moxa Industrial Linux with 10-year long-term support
- Dual auto-sensing 10/100 Mbps Ethernet ports
- SD slot for storage expansion
- Programmable LEDs and a programmable button for easy installation and maintenance
- · Mini-PCle slot for wireless module
- LTE-ready computer with Verizon/AT&T certification and industrial-grade CE/ FCC/UL certifications
- -40 to 70°C wide-temperature range with LTE enabled

#### Certifications









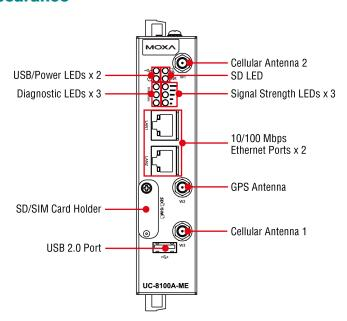
#### Introduction

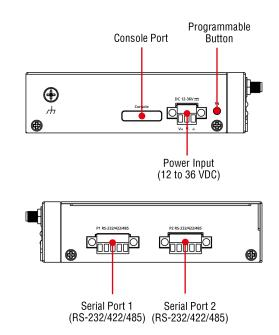
The UC-8100A-ME-T computing platform is designed for embedded data acquisition applications. The computer comes with dual RS-232/422/485 serial ports and dual 10/100 Mbps Ethernet ports, as well as a Mini PCle socket to support cellular modules. These versatile capabilities let users efficiently adapt the UC-8100A-ME-T to a variety of complex communications solutions.

The UC-8100A-ME-T is built around a Cortex-A8 processor that has been optimized for use in energy monitoring systems, but is widely applicable to a variety of industrial solutions. With flexible interfacing options, this tiny embedded computer is a reliable and secure gateway for data acquisition and processing at field sites as well as a useful communications platform for many other large-scale deployments.

Wide-temperature and LTE-enabled models are available. All units are thoroughly tested in a testing chamber, guaranteeing that the LTE-enabled computing platforms are suitable for wide-temperature applications.

#### **Appearance**





## **Specifications**

Computer
----------

Computer	
CPU	Armv7 Cortex-A8 1 GHz
Pre-installed OS	Moxa Industrial Linux (Debian 9, Kernel 4.4) See www.moxa.com/MIL
DRAM	1 GB DDR3
Storage Pre-installed	8 GB eMMC
Storage Slot	SD slots x 1
Computer Interface	
ТРМ	TPM v2.0
USB 2.0	USB 2.0 hosts x 1, type-A connectors
Console Port	RS-232 (TxD, RxD, GND), 4-pin header output (115200, n, 8, 1)
Expansion Slots	UC-8112A-ME-T-LX: mPCle slot x 1
Number of SIMs	1
SIM Format	Mini
Buttons	Reset button
Serial Ports	RS-232/422/485 ports x 2, software-selectable (terminal block)
Cellular Antenna Connector	SMA x 2
GPS Antenna Connector	SMA x 1
Ethernet Interface	
Ethernet Ports	Auto-sensing 10/100 Mbps ports (RJ45 connector) x 2
Magnetic Isolation Protection	1.5 kV (built-in)
Serial Interface	
Baudrate	300 bps to 921.6 kbps
Data Bits	5, 6, 7, 8
Parity	None, Even, Odd, Space, Mark
Stop Bits	1, 1.5, 2
Serial Signals	
RS-232	TxD, RxD, RTS, CTS, GND
RS-422	Tx+, Tx-, Rx+, Rx-, GND
RS-485-2w	Data+, Data-, GND
RS-485-4w	Tx+, Tx-, Rx+, Rx-, GND



#### Cellular Interface

US model:	Cellular Interface	
Receiver Types  72-channel u-blox M8 engine GPS/GLONASS/Gallieo  Accuracy  Position: 2.5 m CEP SBAS: 2.0 m CEP SBAS: 2.0 m CEP SBAS: 2.0 m CEP  Acquisition  Aided starts: 3 sec Cold starts: 26 sec  Sensitivity  Cold starts: -148 dBm Tracking: -164 dBm  Time Pulse  0,25 Hz to 10 MHz  LED Indicators  System  Power x 1 Programmable x 1 SD slots x 1 USB x 1, Diagnostic x 3  Wireless Signal Strength  Cellular/Wi-Fi x 3  Power Parameters Input Current  UC-8112A-ME-T-LX: 500 mA € 12 VDC All other models: 700 mA € 12 VDC Input Voltage  12 to 36 VDC  Power Consumption  UC-8112A-ME-T-LX: 6 W All other models: 8 W  Reliability  Alert Tools  External RTC (real-time clock)  Automatic Reboot Trigger  External WDT (watchdog timer)  Physical Characteristics Dimensions  141 x 125.6 x 33 mm (5.55 x 4.94 x 1.3 in)  Housing  Metal  Installation  DIN-rall mounting	Band Options	LTE Bands: Band 2 (1900 MHz) / Band 4 (1700 MHz) / Band 5 (850 MHz) / Band 13 (700 MHz) / Band 14 (700 MHz)  UMTS Bands: Band 2 (1900 MHz) / Band 5 (850 MHz)  Carrier Approval: Verizon, AT&T  EU model:  LTE Bands: Band 1 (2100 MHz) / Band 3 (1800 MHz) / Band 5 (850 MHz) / Band 7 (2600 MHz) / Band 8 (900 MHz) / LTE Band 20 (800 MHz)  UMTS Bands: Band 1 (2100 MHz) / Band 2 (1900 MHz) / Band 5 (850 MHz) / Band 8 (900 MHz)  AP model:  LTE Bands: Band 1 (2100 MHz) / Band 3 (1800 MHz) / Band 5 (850 MHz) / Band 7 (2600 MHz) / Band 8 (900 MHz) / B
Accuracy Position: 2.5 m GEP SBAS: 2.0 m GEP SBAS: 2.0 m CEP Acquisition Aided starts: 3 sec Cold starts: 26 sec Sensitivity Cold starts: -148 dBm Tracking: -164 dBm Time Pulse 0.25 Hz to 10 MHz  LED Indicators System Power x 1 Programmable x 1 SD slots x 1 USB x 1, Diagnostic x 3  Wireless Signal Strength Cellutar/Wi-Fi x 3  Power Parameters Input Current UC-8112A-ME-T-LX: 500 mA @ 12 VDC All other models: 700 mA @ 12 VDC Input Voltage 12 to 36 VDC  Power Consumption UC-8112A-ME-T-LX: 6 W All other models: 8 W  Reliability  Alert Tools External RTC (real-time clock)  Automatic Reboot Trigger External WDT (watchdog timer)  Physical Characteristics Dimensions 141 x 125.6 x 33 mm (5.55 x 4.94 x 1.3 in)  Housing Metal  Installation DIN-rail mounting	GPS Interface	
SBAS: 2.0 m CEP  Acquisition Aided starts: 3 sec Cold starts: 26 sec  Sensitivity Cold starts: -148 dBm Tracking: -164 dBm Trac	Receiver Types	
Cold starts: 26 sec  Sensitivity  Cold starts: -148 dBm Tracking: -164 dBm  Time Pulse  0.25 Hz to 10 MHz  LED Indicators  System  Power x 1 Programmable x 1 SD slots x 1 USB x 1, Diagnostic x 3  Wireless Signal Strength  Cellular/Wi-Fi x 3  Power Parameters  Input Current  UC-8112A-ME-T-LX: 500 mA @ 12 VDC All other models: 700 mA @ 12 VDC All other models: 700 mA @ 12 VDC  Input Voltage  12 to 36 VDC  Power Consumption  UC-8112A-ME-T-LX: 6 W All other models: 8 W  Reliability  Alert Tools  External RTC (real-time clock)  Automatic Reboot Trigger  External WDT (watchdog timer)  Physical Characteristics  Dimensions  141 x 125.6 x 33 mm (5.55 x 4.94 x 1.3 in)  Housing  Metal  Installation  DIN-rail mounting	Accuracy	
Tracking: -164 dBm  Time Pulse  0.25 Hz to 10 MHz  LED Indicators  System  Power x 1 Programmable x 1 SD slots x 1 USB x 1, Diagnostic x 3  Wireless Signal Strength  Cellular/Wi-Fi x 3  Power Parameters  Input Current  UC-8112A-ME-T-LX: 500 mA @ 12 VDC All other models: 700 mA @ 12 VDC Input Voltage  12 to 36 VDC  Power Consumption  UC-8112A-ME-T-LX: 6 W All other models: 8 W  Reliability  Alert Tools  External RTC (real-time clock)  Automatic Reboot Trigger  External WDT (watchdog timer)  Physical Characteristics  Dimensions  141 x 125.6 x 33 mm (5.55 x 4.94 x 1.3 in)  Housing  Metal  Installation  DIN-rail mounting	Acquisition	
LED Indicators  System  Power x 1 Programmable x 1 SD slots x 1 USB x 1, Diagnostic x 3  Wireless Signal Strength  Cellular/Wi-Fi x 3  Power Parameters  Input Current  UC-8112A-ME-T-LX: 500 mA @ 12 VDC All other models: 700 mA @ 12 VDC  Input Voltage  12 to 36 VDC  Power Consumption  UC-8112A-ME-T-LX: 6 W All other models: 8 W  Reliability  Alert Tools  External RTC (real-time clock)  Automatic Reboot Trigger  External WDT (watchdog timer)  Physical Characteristics  Dimensions  141 x 125.6 x 33 mm (5.55 x 4.94 x 1.3 in)  Housing  Metal  Installation  DIN-rail mounting	Sensitivity	
System  Power x 1 Programmable x 1 SD slots x 1 USB x 1, Diagnostic x 3  Wireless Signal Strength  Cellular/Wi-Fi x 3  Power Parameters  Input Current  UC-8112A-ME-T-LX: 500 mA @ 12 VDC All other models: 700 mA @ 12 VDC  Input Voltage  12 to 36 VDC  Power Consumption  UC-8112A-ME-T-LX: 6 W All other models: 8 W  Reliability  Alert Tools  External RTC (real-time clock)  Automatic Reboot Trigger  External WDT (watchdog timer)  Physical Characteristics  Dimensions  141 x 125.6 x 33 mm (5.55 x 4.94 x 1.3 in)  Housing  Metal  Installation  DIN-rail mounting	Time Pulse	0.25 Hz to 10 MHz
Programmable x 1 SD slots x 1 USB x 1, Diagnostic x 3  Wireless Signal Strength Cellular/Wi-Fi x 3  Power Parameters Input Current UC-8112A-ME-T-LX: 500 mA @ 12 VDC All other models: 700 mA @ 12 VDC Input Voltage 12 to 36 VDC  Power Consumption UC-8112A-ME-T-LX: 6 W All other models: 8 W  Reliability Alert Tools External RTC (real-time clock)  Automatic Reboot Trigger External WDT (watchdog timer)  Physical Characteristics Dimensions 141 x 125.6 x 33 mm (5.55 x 4.94 x 1.3 in)  Housing Metal Installation DIN-rail mounting	LED Indicators	
Power Parameters  Input Current  UC-8112A-ME-T-LX: 500 mA @ 12 VDC All other models: 700 mA @ 12 VDC  Input Voltage  12 to 36 VDC  Power Consumption  UC-8112A-ME-T-LX: 6 W All other models: 8 W  Reliability  Alert Tools  External RTC (real-time clock)  Automatic Reboot Trigger  External WDT (watchdog timer)  Physical Characteristics  Dimensions  141 x 125.6 x 33 mm (5.55 x 4.94 x 1.3 in)  Housing  Metal  Installation  DIN-rail mounting	System	Programmable x 1 SD slots x 1
Input Current  UC-8112A-ME-T-LX: 500 mA @ 12 VDC All other models: 700 mA @ 12 VDC  Input Voltage  12 to 36 VDC  Power Consumption  UC-8112A-ME-T-LX: 6 W All other models: 8 W  Reliability  Alert Tools  External RTC (real-time clock)  Automatic Reboot Trigger  External WDT (watchdog timer)  Physical Characteristics  Dimensions  141 x 125.6 x 33 mm (5.55 x 4.94 x 1.3 in)  Housing  Metal  Installation  DIN-rail mounting	Wireless Signal Strength	Cellular/Wi-Fi x 3
All other models: 700 mA @ 12 VDC  Input Voltage  12 to 36 VDC  Power Consumption  UC-8112A-ME-T-LX: 6 W All other models: 8 W  Reliability  Alert Tools  External RTC (real-time clock)  Automatic Reboot Trigger  External WDT (watchdog timer)  Physical Characteristics  Dimensions  141 x 125.6 x 33 mm (5.55 x 4.94 x 1.3 in)  Housing  Metal  Installation  DIN-rail mounting	Power Parameters	
Power Consumption  UC-8112A-ME-T-LX: 6 W All other models: 8 W  Reliability  Alert Tools  External RTC (real-time clock)  Automatic Reboot Trigger  External WDT (watchdog timer)  Physical Characteristics  Dimensions  141 x 125.6 x 33 mm (5.55 x 4.94 x 1.3 in)  Housing  Metal  Installation  DIN-rail mounting	Input Current	
Reliability  Alert Tools  External RTC (real-time clock)  Automatic Reboot Trigger  External WDT (watchdog timer)  Physical Characteristics  Dimensions  141 x 125.6 x 33 mm (5.55 x 4.94 x 1.3 in)  Housing  Metal  Installation  DIN-rail mounting	Input Voltage	12 to 36 VDC
Alert Tools  External RTC (real-time clock)  Automatic Reboot Trigger  External WDT (watchdog timer)  Physical Characteristics  Dimensions  141 x 125.6 x 33 mm (5.55 x 4.94 x 1.3 in)  Housing  Metal  Installation  DIN-rail mounting	Power Consumption	
Automatic Reboot Trigger  External WDT (watchdog timer)  Physical Characteristics  Dimensions  141 x 125.6 x 33 mm (5.55 x 4.94 x 1.3 in)  Housing  Metal  Installation  DIN-rail mounting	Reliability	
Physical Characteristics  Dimensions 141 x 125.6 x 33 mm (5.55 x 4.94 x 1.3 in)  Housing Metal  Installation DIN-rail mounting	Alert Tools	External RTC (real-time clock)
Dimensions 141 x 125.6 x 33 mm (5.55 x 4.94 x 1.3 in)  Housing Metal  Installation DIN-rail mounting	Automatic Reboot Trigger	External WDT (watchdog timer)
Housing Metal  Installation DIN-rail mounting	Physical Characteristics	
Installation DIN-rail mounting	Dimensions	141 x 125.6 x 33 mm (5.55 x 4.94 x 1.3 in)
y .	Housing	Metal
	Installation	
Weight 550 g (1.22 lb)	Weight	550 g (1.22 lb)



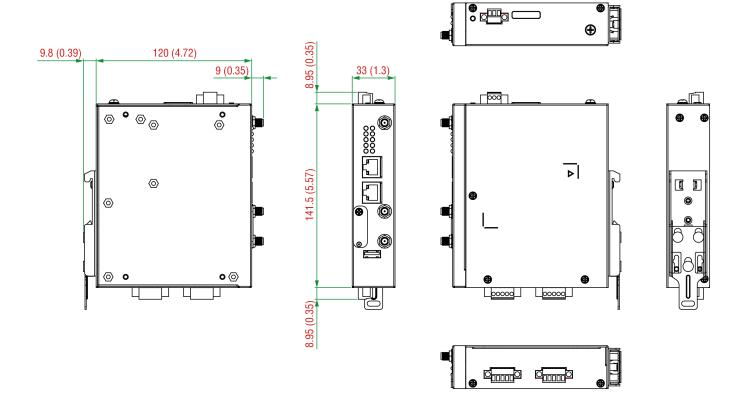
#### Environmental Limits

Environmental Limits	
Ambient Relative Humidity	5 to 95% (non-condensing)
Operating Temperature	UC-8112A-ME-T-LX: -40 to 85°C (-40 to 185°F) UC-8112A-ME-T-LX-AP: -40 to 70°C (-40 to 158°F) UC-8112A-ME-T-LX-US: -40 to 70°C (-40 to 158°F) UC-8112A-ME-T-LX-EU: -40 to 70°C (-40 to 158°F)
Storage Temperature (package included)	-40 to 85°C (-40 to 185°F)
Shock	IEC 60068-2-27
Vibration	2 Grms @ IEC 60068-2-64, random wave, 5-500 Hz, 1 hr per axis (without USB devices attached) $$
Standards and Certifications	
EMC	EN 55032/35
ЕМІ	CISPR 32, FCC Part 15B Class A
EMS	IEC 61000-4-2 ESD: Contact: 4 kV; Air: 8 kV IEC 61000-4-3 RS: 80 MHz to 5 GHz: 3 V/m IEC 61000-4-4 EFT: Power: 1 kV; Signal: 0.5 kV IEC 61000-4-6 CS: 3 V IEC 61000-4-5 Surge: Power: 0.5 kV; Signal: 1 kV IEC 61000-4-8 PFMF
Safety	UL 62368-1, EN 62368-1
Hazardous Locations	Class I Division 2 ATEX IECEx
Carrier Approvals	AT&T Verizon
Green Product	RoHS, CRoHS, WEEE
MTBF	
Time	UC-8112A-ME-T-LX: 868,326 hrs UC-8112A-ME-T-LX-US: 677,570 hrs UC-8112A-ME-T-LX-EU: 677,570 hrs UC-8112A-ME-T-LX-AP: 677,570 hrs
Standards	Telcordia (Bellcore) Standard TR/SR
Warranty	
Warranty Period	5 years
Details	See www.moxa.com/warranty
Package Contents	
Device	1 x UC-8100A-ME-T Series computer
Cable	1 x console cable
Documentation	1 x quick installation guide 1 x warranty card
Installation Kit	1 x DIN-rail kit (preinstalled) 1 x power jack



#### **Dimensions**

Unit: mm (inch)



# **Ordering Information**

Model Name	CPU	RAM	Storage	LTE	Operating Temp.
UC-8112A-ME-T-LX	1 GHz	1 GB	8 GB	-	-40 to 85°C
UC-8112A-ME-T-LX-US	1 GHz	1 GB	8 GB	US Region	-40 to 70°C
UC-8112A-ME-T-LX-EU	1 GHz	1 GB	8 GB	EU Region	-40 to 70°C
UC-8112A-ME-T-LX-AP	1 GHz	1 GB	8 GB	APAC Region	-40 to 70°C

## **Accessories (sold separately)**

#### **Power Adapters**

PWR-12150-AU-SA-T	Locking barrel plug, 12 VDC, 1.5 A, 100 to 240 VAC, Australia (AU) plug, -40 to 75°C operating temperature
PWR-12150-UK-SA-T	Locking barrel plug, 12 VDC, 1.5 A, 100 to 240 VAC, United Kingdom (UK) plug, -40 to 75°C operating temperature
PWR-12150-CN-SA-T	Locking barrel plug, 12 VDC, 1.5 A, 100 to 240 VAC, China (CN) plug, -40 to 75°C operating temperature
PWR-12150-EU-SA-T	Locking barrel plug, 12 VDC, 1.5 A, 100 to 240 VAC, Continental Europe (EU) plug, -40 to 75°C operating temperature
PWR-12150-USJP-SA-T	Locking barrel plug, 12 VDC 1.5 A, 100 to 240 VAC, United States/Japan (US/JP) plug, -40 to 75°C operating temperature

#### Cables

CBL-F9DPF1x4-BK-100	Console cable with 4-pin connector, 1 m
---------------------	---

#### Antennas

ANT-LTE-OSM-03-3m BK	700-2700 MHz, multi-band antenna, specifically designed for 2G, 3G, and 4G applications, 3 m cable
----------------------	--

ANT-LTE-OSM-06-3m BK MIMO	Multiband antenna with screw-fastened mounting option for 700-2700/2400-2500/5150-5850 MHz frequencies
ANT-LTE-ASM-05 BK	704-960/1710-2620 MHz, LTE stick antenna, 5 dBi
ANT-LTE-ASM-04 BK	704-960/1710-2620 MHz, LTE omni-directional stick antenna, 4.5 dBi
ANT-LTEUS-ASM-01	GSM/GPRS/EDGE/UMTS/HSPA/LTE, omni-directional rubber duck antenna, 1 dBi
DIN-Rail Mounting Kits	
UC-8100A-ME DIN-Rail Kit	DIN-rail mounting kit for UC-8100A-ME-T Series
Wall-Mounting Kits	
UC-8100A-ME Wall Mount Kit	Wall-mounting kit for UC-8100A-ME-T Series

© Moxa Inc. All rights reserved. Updated Aug 09, 2021.

This document and any portion thereof may not be reproduced or used in any manner whatsoever without the express written permission of Moxa Inc. Product specifications subject to change without notice. Visit our website for the most up-to-date product information.

